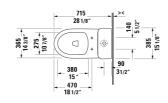


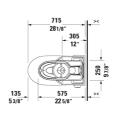
Duravit No.1 One-Piece toilet Duravit Rimless® # 219601..U2 / 219601..U2

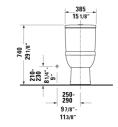
|< 14 3/8" Inch >|











One-Piece toilet Duravit Rimless®	Dimension	Weight	Order number
rimless, WaterSense® listed, syphonic, 12" rough-in, vert outlet, with dual flush piston valve, top flush, 1.32/0.92 gp cUPC® listed*			
Colors			
00 White 20 HygieneGlaze (an antibacterial ceramic glaze provides almost indefinite effectiveness)	that		
Variant			
♦ ADA height	14 3/8" x 28 1/8" Inch	91.9 lb	219601U2
♦ ADA height	14 3/8" x 28 1/8" Inch	91.9 lb	219601U2
Infobox			
* Complies with following standards: ASME A112.19.2/CSA B45.1 and ASME A112.19.14			
Mounting set for One-Piece and Two-Piece toilets, outlet 3 male thread, wall connection 1/2" - female thread, 1/2", NAMERICAN VERSION		1.1 lb	001417
Suitable products			
Toilet seat and cover removable, elongated, hinges stainle steel, without slow close,	ess		002521
Toilet seat and cover removable, elongated, hinges stainle steel, with slow close,	SS		002529

All drawings contain the necessary measurements which are subject to standard tolerances. They are stated in inch & mm and are non-binding. Exact measurements, in particular for customized installation scenarios, can only be taken from the finished ceramic piece.